



Characteristics

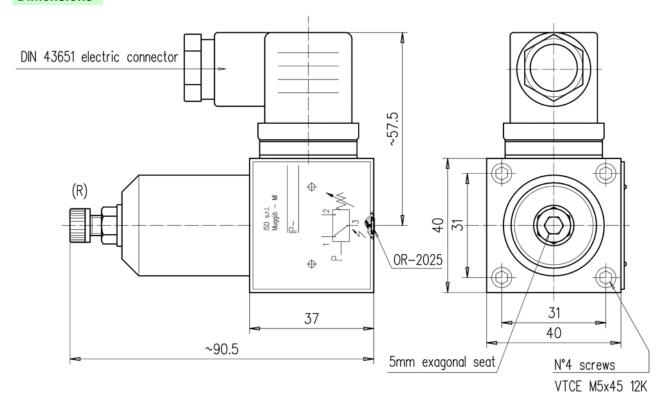
TYPE	PRESSURE SETTING RANGE	MAX WORKING PRESSURE	REPEATABILITY	WEIGHT	
IP-035	6-35 bar	350 bar	< ± 2 % of setting	0.35 Kg.	
IP-150	12-150 bar	330 bai			
IP-350	30-350 bar	650 bar			
IP-630	50-630 bar	บอบ มสเ			

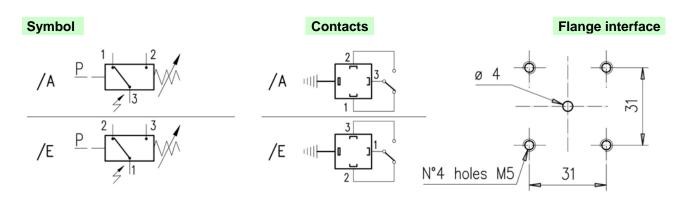
Description

Piston operated, fixed differential, electro-hydraulic pressure switch equipped with electric contact in

When pre-set pressure is achieved, the piston actuates a microswitch. The setting adjustment is achieved by means of a grub screw (R).

Dimensions



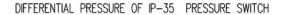





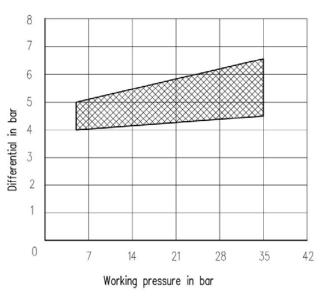
Electric characteristics

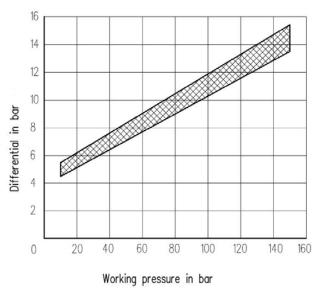
Voltage (V)	125 AC	250 AC	30 DC	150 DC
Max current (Resistive load)	7 Amp.	5 Amp.	5 Amp.	0.2 Amp.
Max current (Inductive load) Cos ϕ = 0.4	4 Amp.	2 Amp.	3 Amp.	0.02 Amp.
Connection frequency	Max. 120 cycles/min			
Protection	IP-65			
Direct current with inductive load	It is suggested to provide an arching contact			
Contact resistance	15 mΩ			

Diagram



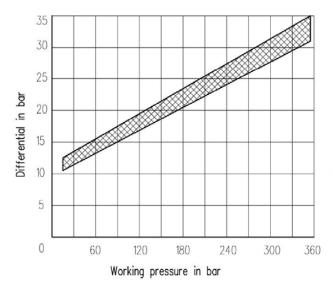


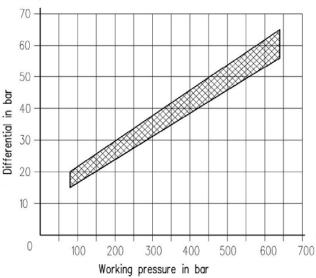




DIFFERENTIAL PRESSURE OF IP-350 PRESSURE SWITCH

DIFFERENTIAL PRESSURE OF IP-630 PRESSURE SWITCH

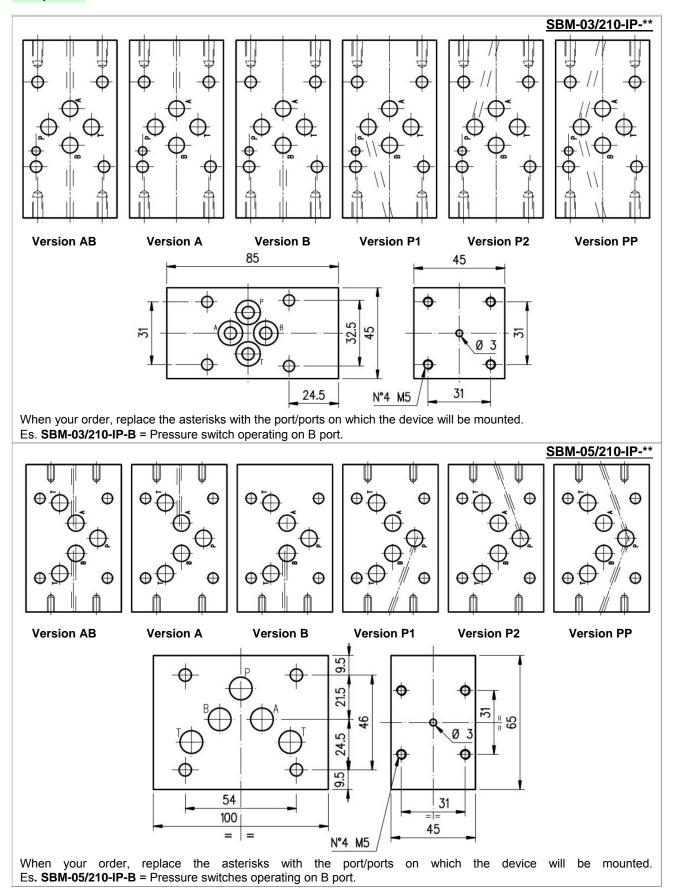




2/4 G01 12/13

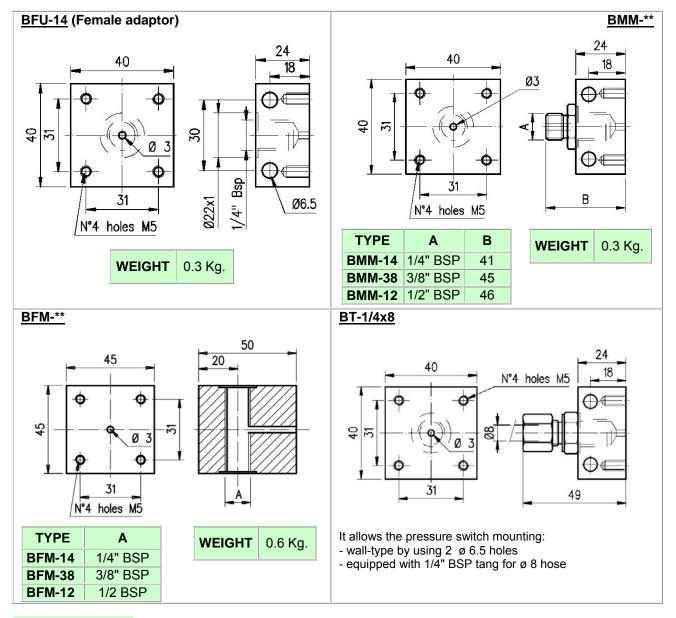


Adaptors



PISTON PRESSURE SWITCH type IP

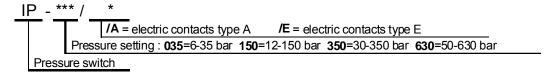




Installation rules

- The pressure switches type IP can be mounted in any position
- Fluid to be used: hydraulic oil in compliance with DIN 51524 rules, viscosity between 30 and 100 mm²/s (cSt) at 40°C
- Recommended filtration of 25µ
- Hydraulic fluid temperature: from -20° to +75°C

Ordering code



The product has not to be used as safety device as stated in Article 1, paragraph 2, letter D of Legislative Decree N° 93 dated 25/02/2000.

The component has been designed and manufactured meeting the requirements stated in Directive 97/23/CE (Legislative Decree N° 93/00).

The component is included in the category provided in Article 3, paragraph 3, for which it can be commercialized without CE marking.

4/4 G01 12/13

PISTON PRESSURE SWITCH type IPN



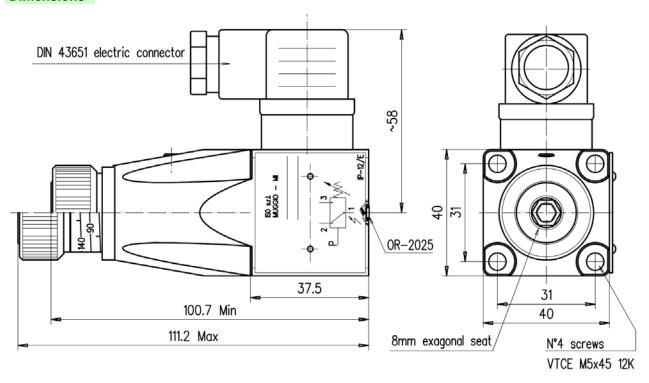
Characteristics

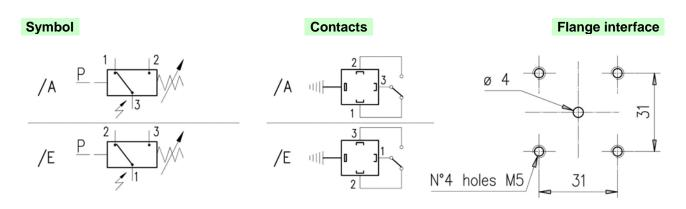
TYPE	SETTING RANGE	MAX WORKING PRESSURE	REPEATABILITY	WEIGHT
IPN-035	6-35 bar		< ± 1% of setting	0.65 Kg.
IPN-080	10-80 bar	350 bar		
IPN-160	12-160 bar			
IPN-250	15-250 bar			
IPN-350	30-350 bar	650 bar		
IPN-630	50-630 bar			

Description

Piston operated, fixed differential, electro-hydraulic pressure switch equipped with electric contact in exchange. When pre-set pressure is achieved, the piston actuates a microswitch. The setting adjustment is achieved by means of a scaled handwheel.

Dimensions





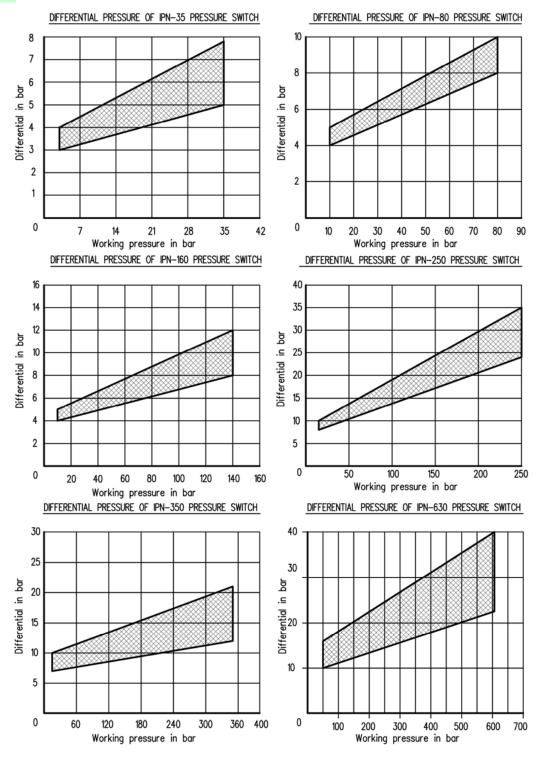
1/4



Electric characteristics

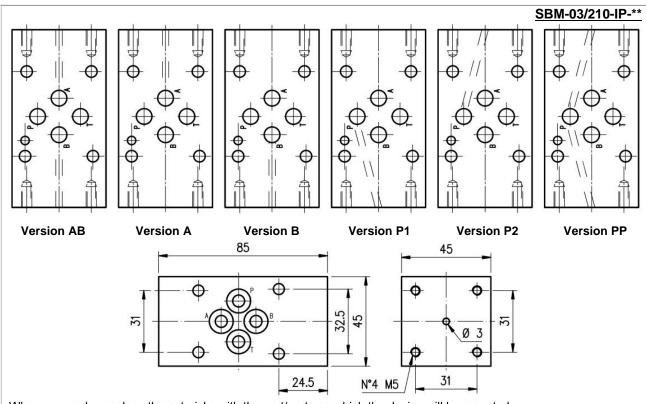
Voltage (V)	125 AC	250 AC	30 DC	150 DC
Max current (Resistive load)	7 Amp.	5 Amp.	5 Amp.	0.2 Amp.
Max current (Inductive load) Cos ϕ = 0.4	4 Amp.	2 Amp.	3 Amp.	0.02 Amp.
Connection frequency	Max. 120 cycles/min			
Protection	IP-65			
Direct current with inductive load	It is suggested to provide an arching contact			
Contact resistance	15 mΩ			

Diagram

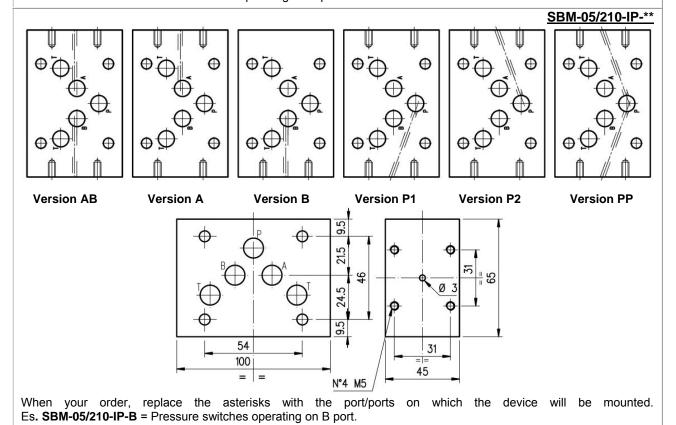




Adaptors

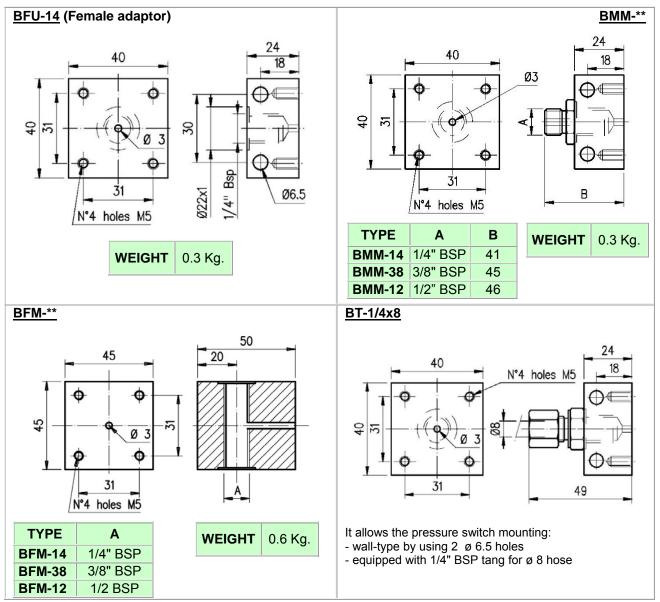


When your order, replace the asterisks with the port/ports on which the device will be mounted. Es. **SBM-03/210-IP-B** = Pressure switch operating on B port.



G03 12/13 3/4

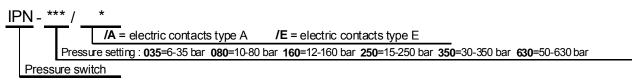




Installation rules

- The pressure switches type IPN can be mounted in any position
- Fluid to be used: hydraulic oil in compliance with DIN 51524 rules, viscosity between 30 and 100 mm²/s (cSt)
- Recommended filtration of 25µ
- Hydraulic fluid temperature: from -20° to +75°C

Ordering code



The product has not to be used as safety device as stated in Article 1, paragraph 2, letter D of Legislative Decree N° 93 dated 25/02/2000.

The component has been designed and manufactured meeting the requirements stated in Directive 97/23/CE (Legislative Decree N° 93/00).

The component is included in the category provided in Article 3, paragraph 3, for which it can be commercialized without CE marking.

> G03 12/13 4/4