



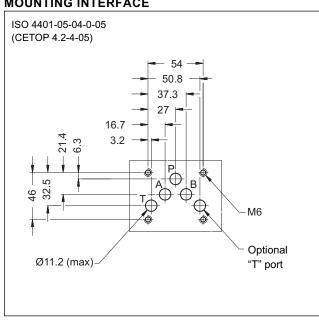


QTM5 FLOW RESTRICTOR VALVE **SERIES 10**

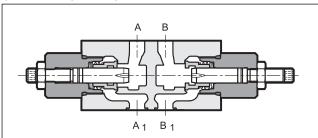
MODULAR VERSION ISO 4401-05 (CETOP 05)

p max **350** bar Q max 120 l/min

MOUNTING INTERFACE



OPERATING PRINCIPLE

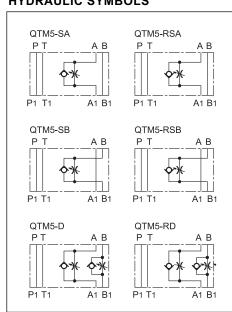


- This is a flow restrictor valve with built in check valve for reverse free flow, made as a modular version with mounting surface according to the ISO 4401 (CETOP RP 12H) standards.
- It can be assembled quickly under all ISO 4401-05 (CETOP 05) modular valves without use of pipes, using suitable tie-rods or bolts, thus forming compact modular groups.
- It is supplied with countersunk hex adjustment screw and locking nut. Rotate anticlockwise to increase the flow rate.

PERFORMANCES (measured with mineral oil of viscosity 36cSt at 50°C)

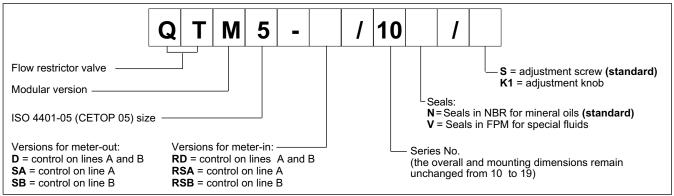
| Maximum operating pressure | bar | 350 |
|---|--|------------|
| Maximum flow rate | l/min | 120 |
| Cracking pressure | bar | 0,5 |
| Ambient temperature range | °C | -20 / +50 |
| Fluid temperature range | °C | -20 / +80 |
| Fluid viscosity range | cSt | 10 ÷ 400 |
| Recommended viscosity | cSt | 25 |
| Fluid contamination degree | According to ISO 4406:1999 class 20/18/15 | |
| Mass: QTM5-SA, -SB, -RSA, -RSB QTM5-D, -RD | kg | 2,3 2,5 |

HYDRAULIC SYMBOLS

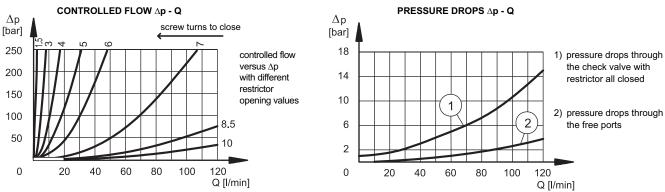




1 - IDENTIFICATION CODE



2 - CHARACTERISTIC CURVES (values obtained with viscosity of 36 cSt at 50°C)



3 - HYDRAULIC FLUIDS

Use mineral oil-based hydraulic fluids HL or HM type, according to ISO 6743-4. For these fluids, use NBR seals. For fluids HFDR type (phosphate esters) use FPM seals (code V). For the use of other kinds of fluid such as HFA, HFB, HFC, please consult our technical department. Using fluids at temperatures higher than 80 °C causes a faster degradation of the fluid and of the seals characteristics. The fluid must be preserved in its physical and chemical characteristics.

4 - OVERALL AND MOUNTING DIMENSIONS

